

Fig. I

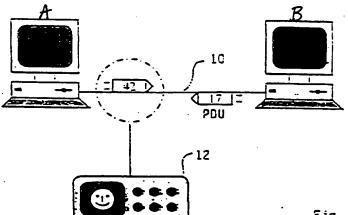
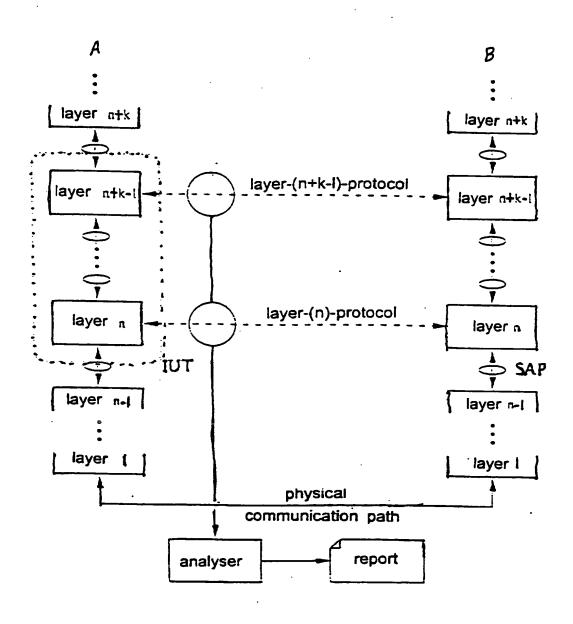


Fig. 2



Fin 3



a (x,y)

Byte	
1 - 2	42 (ACK)
3 - 6	tel. no. receiver
7 - 10	tel. no. sender

Fig. 4

a b a 5 a c b a c b a 6 a b a 1 2 3 4 5 6 7 8 9 10 11 12 13 14

Fig. 5

	i	2	3	4	5	_
1	8	0	3	0	1-	
2	o	œ	0	3	0	
3	3	0	œ	0	3	•
4	0.	3	0	œ	0	
5	3	0	3	0	8	

Fig. 6

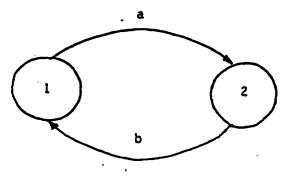


Fig. 7

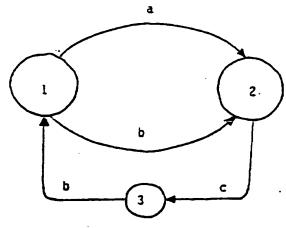


Fig. 8

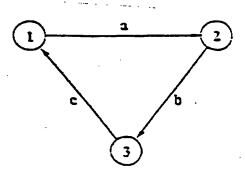


Fig. 9

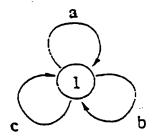


Fig. 10

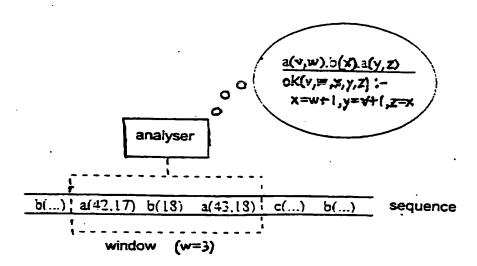


Fig. 11

\$....

.

- -=

	1			F1g. 12					F1g. 13		·	
2 1 X	0	0	•••						†			
› - Y	-	_		-				<u> </u>	40			
7	91	308		:					30 35			
λ,	43	101		•				•	25			
×	81	300		•					2			
3	13	307	•••	•		! .			51 01			
>	42	001		· .	3			-	9		•	
		·		n(t)	4	е	~ .	J -	0			

the state of the second second

printer the state of the second second